

Secure ML Modeling

Bolokhovtsev Vitaly

Appsec Engineer, Sberbank





Machine Learning

1. Supervised learning

- Classification (Fraud detection, image classification)
- Regression (Weather forecasting)

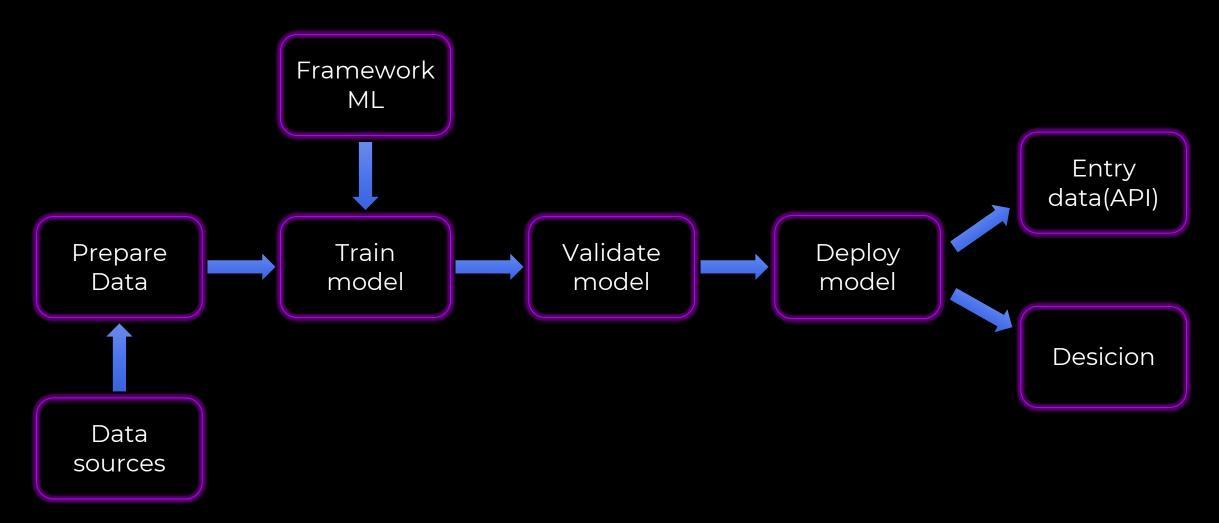
2. Unsupervised learning

- Clustering (Recommender systems)
- Dimensionality reduction (Structure discovery, visualization)
- 3. Reinforcement learning (Self-driving car, game AI)



Stages of developing ML model





Adversarial Attack

- 1. Evasion Attack
- 2. Poisoning Attack
- 3. Exploratory Attack

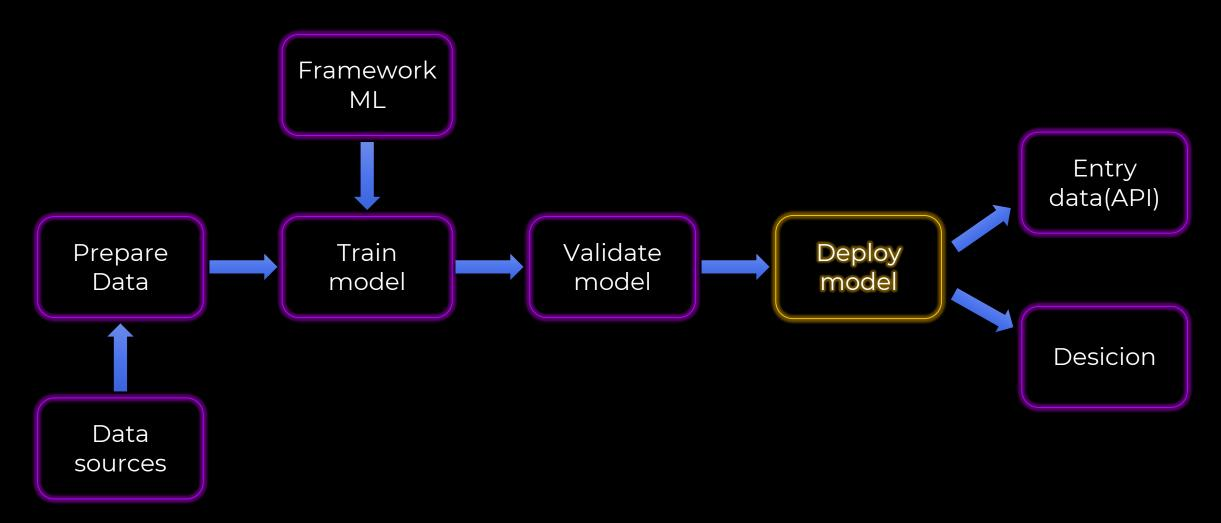
Python frameworks for AA:

FoolBox, CleverHans, deep-pwning, ART-IBM, TextAttack(NLP)



Evasion Attacks






Evasion Attack **Examples**





Stop Sign





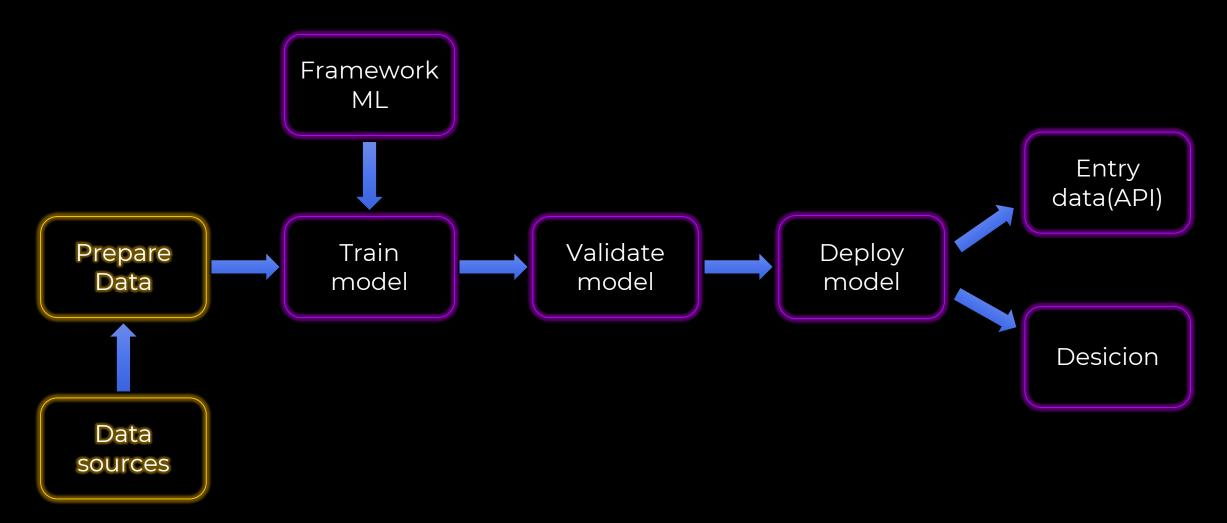
FGSM

One-pixel attack




Poisoning Attacks





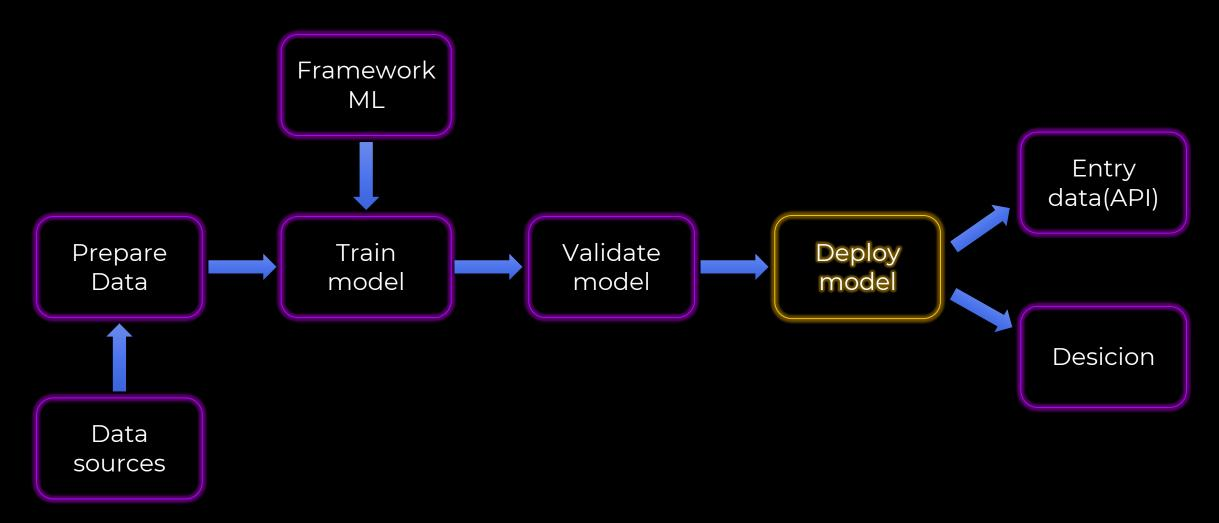
Poisoning Attack **Examples**





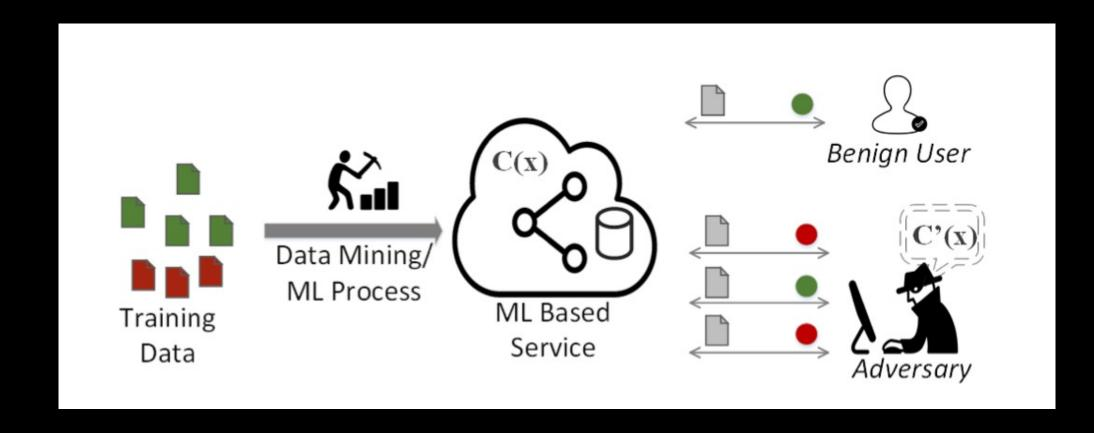
Exploratory Attack





Exploratory Attack





Environment vulnerabilities

FFONE

- 1. Vulnerable outdated components and Code Vulnerabilities
- 2. Insecure Data Storage
- 3. Insecure configuration infrastructure(Apache Hadoop, ...)

Outdated Components and Code Vulnerabilities



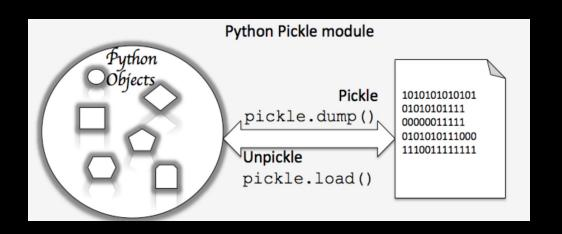
Outdated Components:

- 1. Tensorflow CVE-2021-37678 (Insecure deserialization)
- 2. Tensorflow CVE 2022-29202 (Denial of Service)

Code vulnerabilities:

file_model = open("demo.pickle","rb")

data = pickle.load(file_model)



Checklist

- 1. Secure prepare data
- Secure storage
- Anomaly detection and filtration
- 2. Secure training and validating
- Apply adversarial training
- SAST/OSS
- 3. Secure operation
- Anomaly detection entry data
- Ensemble models, feature squeezing
- SAST/OSS
- Secure Exposing to users
- 4. Monitoring and Logging





